#### PHYSICAL REVIEW E 95, 022115 (2017)

## Driven inelastic Maxwell gas in one dimension

V. V. Prasad,<sup>1</sup> Sanjib Sabhapandit,<sup>2</sup> Abhishek Dhar,<sup>3</sup> and Onuttom Narayan<sup>4</sup>

<sup>1</sup>The Institute of Mathematical Sciences, Taramani, Chennai - 600113, India

<sup>2</sup>Raman Research Institute, Bangalore - 560080, India

<sup>3</sup>International Centre for Theoretical Sciences, TIFR, Bangalore - 560012, India

<sup>4</sup>University of California, Santa Cruz, California 95064, USA

(Received 22 July 2016; revised manuscript received 6 November 2016; published 14 February 2017)

A lattice version of the driven inelastic Maxwell gas is studied in one dimension with periodic boundary conditions. Each site i of the lattice is assigned with a scalar "velocity,"  $v_i$ . Nearest neighbors on the lattice interact, with a rate  $\tau_c^{-1}$ , according to an inelastic collision rule. External driving, occurring with a rate  $\tau_w^{-1}$ , sustains a steady state in the system. A set of closed coupled equations for the evolution of the variance and the two-point correlation is found. Steady-state values of the variance, as well as spatial correlation functions, are calculated. It is shown exactly that the correlation function decays exponentially with distance, and the correlation length for a large system is determined. Furthermore, the spatiotemporal correlation  $C(x,t) = \langle v_i(0)v_{i+x}(t)\rangle$  can also be obtained. We find that there is an interior region  $-x^* < x < x^*$ , where C(x,t) has a time-dependent form, whereas in the exterior region  $|x| > x^*$ , the correlation function remains the same as the initial form. C(x,t) exhibits second-order discontinuity at the transition points  $x = \pm x^*$ , and these transition points move away from the x = 0 with a constant speed.

## DOI: 10.1103/PhysRevE.95.022115

#### I. INTRODUCTION

It is well known that for a system of interacting particles in thermal equilibrium, the velocities of different particles are completely uncorrelated and the joint distribution of the velocities is given by the product of independent single-particle Maxwell distributions. On the other hand, when a system is driven out of equilibrium, for example through application of a temperature gradient, nonzero correlations can build up between the velocities of particles [1]. An important class of nonequilibrium systems is driven dissipative systems. An example of a dissipative system is granular gas, which, in the absence of an external supply of energy, loses energy continuously due to inelastic collisions. In the presence of external driving, for example in vibrated granular systems, one can obtain nontrivial steady states [2-8]. A signature of nonequilibrium in this system is that the single-particle velocity distribution is no longer Maxwellian. It is thus interesting to ask about the nature of correlations among the velocities in this system. We investigate this question in a simple lattice model of an inelastic gas in one dimension. We calculate the exact form of the spatial correlation function of velocity for this model in its driven steady

The presence of correlations in granular gases has been observed in unforced [9–12] as well as forced granular gases [13–20]. Different models studying unforced granular gasses observed power-law behavior in the spatial correlation functions [9–11]. In an early numerical study of a one-dimensional granular gas, driven by uncorrelated white noise, Williams and Mackintosh [13] observed for the density correlation function a power-law behavior when the inelasticity is large. An analytical study [15] of a similar system of inelastic gas also found long-range correlations in density and velocity in the large-*N* limit for finite inelasticities. Hydrodynamic analysis of inelastic hard-sphere systems driven by white noise [16] proposed correlations with logarithmic and power-law

(1/x) form, respectively, for two and three dimensions, which agreed with simulations in the near elastic regimes. In an experimental study of a granular gas on an inclined plane and driven by a vibrating wall at the bottom, Blair and Kudrolli [17] also observed a power-law decay in the steady-state velocity correlations with the exponent ranging from 1.2 to 2 with decreasing system size.

In contrast, in an experiment on a two-dimensional granular gas driven by a rough vibrating plane, Prevost et al. [18] found an exponential decay in the spatial correlation of the velocities of the particles. The authors argued that the difference between their results and the previous ones was due to the different driving schemes used. In particular, the driving in the analytical studies was modeled as diffusive driving, with the rate of change of velocity due to driving equated to uncorrelated white noise. However, the authors in [18] argue that the driving from the wall should also be treated as inelastic momentum-nonconserving collisions, which suppresses longrange correlations. To account for the different dissipation mechanisms, Gradenigo et al. [19] considered driving with a phenomenological viscous term, in addition to the white noise. Assuming the separation of time scales between the collisions and driving, they obtained an exponential form for the velocity correlations that agreed with the experimental observations. In the present work, considering a specific model of a dissipative gas, we try to understand the correlations in the case in which one does not have a time-scale separation. Also, unlike the previous models in which the driving is done by an Ornstein-Uhlenbeck noise (driving with the viscous term), we consider driving by wall-like collisions that is motivated by the experimental systems.

The system in which we are interested is an inelastic gas living on a one-dimensional lattice. In the model, a scalar velocity is ascribed to each lattice point. The velocities at each point change as they interact, according to the rules of inelastic collisions. As in one-dimensional (1D) models

of granular gas with nearest-neighbor collisions, here the interactions are among the nearest-neighbor points on the lattice. The model has been effective in describing the various qualitative features of cooling 1D granular gases, such as long-range correlations and the appearance of shocks in the system [10]. The model has also been of recent interest in developing a hydrodynamic description of granular fluids in cooling [20,21] as well as boundary-driven steady states [22]. In the driven model presented here, in addition to the inelastic collision between nearest neighbors, each site has independent external driving.

Considering any nearest-neighbor interaction occurring with equal rates, we derive an exact set of coupled equations for the evolution of the variance of the single-particle distribution and the correlation functions for the system. Such a closure has been observed before for a system of Maxwell gas [23], where spatial correlations were ignored. The set of equations allows one to characterize the steady-state properties for a driven system. For instance, the coupled relations can be used to find out whether the system goes to a steady state or not for various values of the parameters in the driven system. One of our main results is the exact functional behavior of the spatial correlation function of the velocity field, which shows an exponential decay at large distances. We also obtain the spatiotemporal correlation function, and we find that it shows a second-order discontinuity.

Similar models have been studied before [24–27] in the context of granular gases as well as in the broader context of driven dissipative systems. In these studies, each site has an energy instead of a momentum variable associated with it. Inelastic collisions are represented in the model by changing the energy of a randomly chosen particle to a fraction of the sum of its energy and that of any of its nearest neighbors. In addition, there is dissipation and drive from a reservoir at each site or at the boundary. In the model considered here, one has pairwise momentum-conserving and energy-dissipative exchanges between neighboring particles, and it represents a somewhat more natural extension of the Maxwell model to incorporate spatial correlations [10,20–22].

The outline of the paper is as follows. First, in Sec. II we introduce the model of Maxwell-like gas on a lattice with the rules of interaction and driving. The time evolution of the velocity distribution involves a hierarchy of equations as seen in the kinetic theory of granular gases. Later in Sec. III, an exact evolution of the variance and two-point correlation functions is calculated for the system. This helps us to characterize the time evolution of the system. In Sec. IV, we derive an exact formula for the steady-state variance and the equal-time correlation between the velocity variables at different sites. Using this, one obtains an asymptotic functional form for the correlation functions for a large system. We also show the extension of the above model where a collision between a pair occurs only when the left particle has a larger velocity than the right one, which mimics the real systems. Since this is difficult to solve analytically, we use direct simulation results to compare it with the model without such a constraint. As for the equaltime correlations, a set of equations for the spatiotemporal correlations are calculated in Sec. V. We summarize our results in Sec. VI. The details of some of the analysis are given in the Appendix.

#### II. THE MODEL

We consider a one-dimensional lattice of N sites  $(i = 1,2,\ldots,N)$  with periodic boundary conditions  $(N+i \equiv i)$ . Each lattice site i is associated with a real scalar variable  $v_i$ , which one calls the "velocity." It should be kept in mind that this velocity does not correspond to any motion in the system. The system evolves in time t as follows: each nearest-neighbor pair (i,i+1) interacts with each other with a rate  $\tau_c^{-1}$  according to the inelastic collision rule

$$v_{i} = \varepsilon v_{i}^{*} + (1 - \varepsilon)v_{i+1}^{*},$$
  

$$v_{i+1} = (1 - \varepsilon)v_{i}^{*} + \varepsilon v_{i+1}^{*},$$
(1)

where  $(v_i^*, v_{i+1}^*)$  and  $(v_i, v_{i+1})$ , respectively, are the precollision and postcollision velocities of the two interacting particles. Here  $\varepsilon = (1-r)/2$ , with r being the coefficient of restitution. For r=1 the collisions are elastic while r<1 corresponds to inelastic collisions. While for physical systems,  $r\in(0,1)$ , one may consider the entire range  $r\in(-1,1)$  as a well-defined mathematical model of a dissipative gas.

In addition to the binary interparticle interaction, each particle is driven with a rate  $\tau_w^{-1}$  according to

$$v_i = -r_w v_i^* + \eta, \tag{2}$$

where  $r_w$  is the coefficient of restitution of the wall particle collision with  $\eta$  taken to be Gaussian noise with variance  $\sigma$  and zero mean, acting up on each particle independently and uncorrelated in time. The above driving is motivated from the collisions of the particle with a vibrating wall. The velocities of the particle  $v_i^*$  and the vibrating wall  $V_w^*$  upon collision change to new velocities  $v_i$  and  $V_w$ , respectively, which satisfy a relation  $(v_i - V_w) = -r_w(v_i^* - V_w^*)$ . Considering a massive wall so that  $V_w \approx V_w^*$ , one can obtain Eq. (2) by substituting  $(1 + r_w)V_w$  by a random noise  $\eta$ . As explained before, for a Maxwell gas it is useful to extend the driving Eq. (2) for negative values of  $r_w$  such that  $r_w \in [-1,1]$ .

Note that  $r_w = -1$  [together with the limit of  $V_w \to \infty$  while keeping  $\eta = (1 + r_w)V_w$  finite] corresponds to the addition of Gaussian white noise [2,13], which breaks the conservation of momentum of the system, unlike the inelastic interparticle collisions. However, this causes an overall diffusion of the center of mass of the system and results in the energy of the system increasing linearly with time [23]. This was noted in [28], where the authors add additional terms in their driving mechanism to ensure conservation of momentum.

For  $-1 < r_w \le 1$ , the system reaches a nontrivial steady state [23]. Note that  $0 < r_w \le 1$  mimics collisions of the particle with a vibrating wall. The driving scheme given by Eq. (2) at a certain limit becomes an Ornstein-Uhlenbeck process [23].

## III. EQUAL-TIME CORRELATIONS

Let us define the equal-time correlations  $\Sigma_{i,j}(t) = \langle v_i(t)v_j(t) \rangle$ . To get the equation for the time evolution of  $\Sigma_{i,j}(t)$ , we follow standard procedures [29] to use Eqs. (1) and (2) and average over all possible events occurring between

times t and t + dt. In the limit  $dt \to 0$ , we get

$$\frac{d\Sigma_{i,j}}{dt} = \left[\frac{a}{2}\Delta_{2} - 2b\right]\Sigma_{i,j} \quad \text{for } |i-j| > 1,$$

$$\frac{d\Sigma_{i,i+1}}{dt} = -\left[(1+\varepsilon)a + 2b\right]\Sigma_{i,i+1} + \frac{a}{2}\left[\Sigma_{i-1,i+1} + \Sigma_{i,i+2}\right] + \frac{a\varepsilon}{2}\left[\Sigma_{i,i} + \Sigma_{i+1,i+1}\right],$$

$$\frac{d\Sigma_{i,i}}{dt} = \left[-a(1+\varepsilon) - b(1-r_{w})\right]\Sigma_{i,i} + \frac{a(1-\varepsilon)}{2}\left[\Sigma_{i-1,i-1} + \Sigma_{i+1,i+1}\right] + \varepsilon a\left[\Sigma_{i,i-1} + \Sigma_{i,i+1}\right] + C_{0},$$
(3)

where  $C_0 = \sigma^2/\tau_w$ ,

$$a = 2(1 - \varepsilon)/\tau_c \text{ and } b = (1 + r_w)/\tau_w, \tag{4}$$

with b,a>0 for the allowed value parameters. In the limit of vanishing drive  $(b\to 0)$ , these equations reduce to Eqs. (11)–(14) in [20] [after taking the continuous-time limit, making the identifications  $r\to \alpha$ ,  $L^{-1}\to \tau_c^{-1}$ , and  $\Sigma_{i+k,i}\to C_k$ , and making the correction  $(1-\alpha^2)\to (1-\alpha^2)/2$  in Eq. (12) in that paper]. Here  $\Delta_2$  is the discrete two-dimensional Laplacian operator defined by  $\Delta_2\Sigma_{i,j}=\Sigma_{i+1,j}+\Sigma_{i-1,j}+\Sigma_{i,j+1}+\Sigma_{i,j+1}-4\Sigma_{i,j}$ . We note that  $\Sigma_{i,j}=\Sigma_{j,i}$ . We now consider translationally invariant initial conditions such that  $\Sigma_{i,j}(t)=\Sigma(|i-j|,t)$ . We then get

$$\frac{d}{dt}Z(t) = -\mathbf{A}Z(t) + C,\tag{5}$$

where  $Z(t) = [\Sigma(0,t), \Sigma(1,t), \dots, \Sigma(n,t)]^T$ , n = N/2 or (N+1)/2, respectively, for N even and odd, and the matrix  $\mathbf{A}$  is an  $(n+1) \times (n+1)$  tridiagonal matrix of the form

$$\mathbf{A} = \begin{bmatrix} [2\varepsilon a + b(1 - r_w)] & -2\varepsilon a \\ -\varepsilon a & [(1 + \varepsilon)a + 2b] & -a & 0 \\ -a & 2(a + b) & -a \\ & \ddots & \ddots & \ddots \\ 0 & & -a & 2(a + b) & -a \\ & & & -2a & 2(a + b) \end{bmatrix}$$
 (6)

and the column vector C has (n + 1) dimensions with the only nonzero element  $C_0 = \sigma^2/\tau_w$ . The set of equations (3) can be derived alternatively from the BBGKY hierarchy for the distributions, as explained in Appendix A.

The evolution of Z(t) can be exactly calculated from Eq. (5), which is shown in Fig. 1 along with the numerical simulation. One can also consider a Maxwell gas with the rate that depends

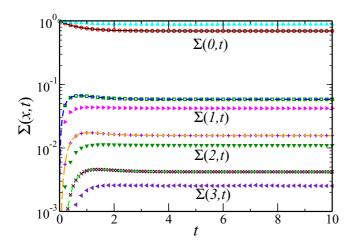


FIG. 1. The evolution of  $\Sigma(x,t)$  for x=0,1,2,3 for a 10-particle system with r=1/2,  $r_w=1/2$ ,  $\sigma=1$ , and  $\tau_c=\tau_w=1$ . The triangles depict the same system with the constraint that only those pairs with positive relative velocity will collide.

on the average kinetic energy of the system. However, the steady-state properties in both cases follow the same statistics. Further, one can extend the lattice model in the following way. Instead of allowing the interaction [Eq. (1)] to occur with a global rate, one can consider it to occur between the chosen nearest-neighboring pair only if their relative velocity  $(v_i - v_{i+1})$  is positive. The condition, which is referred to as kinematic constraint [10,30], prevents collision if the velocities correspond to a "receding" pair. We have not been able to obtain a closed set of equations for this system. One can obtain the evolution of the correlations from direct simulation, and this is plotted in Fig. 1. One finds that the behavior of the system with the kinematic constraint is different from that without the constraint.

## IV. STEADY-STATE PROPERTIES

It suffices to know the eigenvalues of **A** to see whether the system goes to a steady state or not. Consider the special case of  $r_w = -1$ , where the matrix has a simpler form with b = 0. It can be shown that for  $r_w = -1$  the determinant of the matrix A vanishes, and so no steady state exists (see Appendix B 1). On the other hand, for  $r_w \neq -1$  the eigenvalues are positive (see Appendixes B 2 and B 3), which indicates that the system goes to a steady state in this limit.

The steady-state values can be obtained by solving Eq. (5) with the left-hand side equated to zero. The elements of  $Z_{ss}$ , the steady-state correlation vector,  $\Sigma_{ss}(x) = \Sigma(x, t \to \infty)$ , are

obtained from

$$Z_{ss} = \mathbf{A}^{-1}C. \tag{7}$$

Here  $x \equiv |i - j|$  denotes the separation between lattice points, which takes integer values. Only the first column of the matrix  $\mathbf{A}^{-1}$  suffices to calculate all the elements as

$$\Sigma_{\rm ss}(x) = A_{\rm r0}^{-1} \sigma^2 / \tau_w. \tag{8}$$

Calculation of  $A_{x0}^{-1}$  is easy due to the tridiagonal nature of  $\mathbf{A}^{-1}$ . The explicit formula for x=0 follows as

$$A_{00}^{-1} = \frac{a^n}{\det \mathbf{A}} \{ [2c - (1 - \varepsilon)][(s^{n-1} + s^{-(n-1)})] - [s^{[n-2]} + s^{-[n-2]}] \}$$
(9)

for x = 1, 2, ..., n:

$$A_{x0}^{-1} = \frac{\varepsilon a^n}{\det \mathbf{A}} [s^{n-x} + s^{-(n-x)}],\tag{10}$$

where

$$c \equiv (1 + b/a)$$
 and  $s \equiv (c + \sqrt{c^2 - 1})$ . (11)

As b and a take positive values, c and s will always be greater than or equal to 1 (equal to 1 when  $r_w = -1$ ). The determinant of the matrix **A**, denoted as det **A**, has the form

$$\det \mathbf{A} = a^{n+1} \{ K_1[s^{n-1} + s^{-(n-1)}] - K_2[s^{n-2} + s^{-(n-2)}] \},$$
(12)

where  $K_1, K_2$  are functions of  $(\varepsilon, c, r_w)$  given by

$$K_1 = 2\varepsilon + (c - 1)[4\varepsilon + (1 - r_w)(1 + \varepsilon)] + 2(c - 1)^2(1 - r_w),$$
  

$$K_2 = 2\varepsilon + (1 - r_w)(c - 1).$$
(13)

For a large system, one can calculate the asymptotic form of the correlation function  $\Sigma_{ss}(x)$ . To do this, let us rearrange Eq. (10) to obtain

$$A_{x0}^{-1} = \frac{\varepsilon a^n s^n}{\det \mathbf{A}} [(s^{-x} + s^{-(2n-x)})]. \tag{14}$$

As s > 1, in the large-n limit Eq. (14) becomes

$$A_{x0}^{-1} = \frac{\varepsilon a^n s^n}{\det \mathbf{A}} [s^{-x}]. \tag{15}$$

Similarly, from Eq. (12), for large n, det **A** can be shown to have the form

$$\det \mathbf{A} = a^{(n+1)} s^n [K_1 c s^{-1} - K_2 s^{-2}]. \tag{16}$$

Thus in the large-*n* limit,  $\Sigma_{ss}(x)$  has the following form:

$$\Sigma_d^{\rm ss} = B \exp(-x \ln s),\tag{17a}$$

$$B = \frac{\varepsilon s}{2(1 - \varepsilon)\left(\frac{\tau_w}{\tau_c}\right)(K_1 - K_2)}.$$
 (17b)

This shows that the system has a finite correlation length  $\xi = 1/\ln s$ . In Fig. 3, we plot the asymptotic form [Eq. (17)] along with the numerical [Eq. (8)] and simulation results. By expanding  $\ln s$  near s=1, one can see that the correlation length  $\xi$  diverges as  $1/\sqrt{(1+r_w)}$  when  $r_w$  approaches -1 from above.

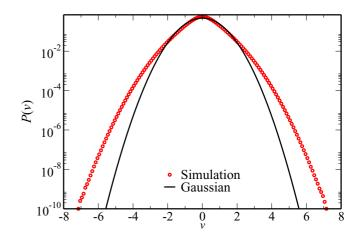


FIG. 2. The velocity distribution of a 50-particle system with  $r=1/2, r_w=1/2, \sigma=1, \tau_c=1,$  and  $\tau_w=1$ . The solid line shows the Gaussian with variance calculated for the system. One can see the deviation from Gaussian.

The probability distribution function (PDF) of the velocity at the sites can be obtained from direct simulations. In Fig. 2, the velocity PDF is plotted as red circles. The non-Maxwellian nature of the PDF is shown by comparing it with a Gaussian (black solid line) function, which has the same variance as that of the PDF.

As indicated before, the above analysis cannot be done for a system with the kinematic constraint. The steady-state correlation  $\Sigma_{\rm ss}(x)$  for a system with the constraint is obtained from simulation and is plotted in Fig. 3. The correlation in this case is not the same as that of the model without the constraint. As it is difficult to obtain  $\Sigma_{\rm ss}(x)$  for higher x values from simulations, the characteristics of the function are not clear

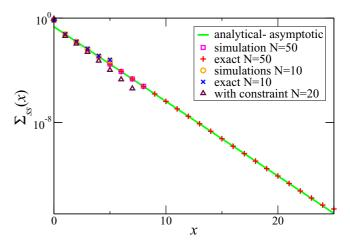


FIG. 3. Steady-state values of  $\Sigma_{ss}(x)$  for the simulation of 10-and 50-particle systems with with  $r=1/2, r_w=1/2, \sigma=1, \tau_c=1,$  and  $\tau_w=1$ . The rate of collision is independent of the variance. The exact analytical results, given by Eq. (8), are shown by the + symbol for N=50 and  $\times$  for N=10. The asymptotic expression (17) is represented by the solid green line. The triangles show simulation results for the case in which particles collide only when their relative velocity is positive.

## V. TWO-TIME CORRELATIONS

By proceeding as in the equal-time case in Sec. III, it is easy to obtain the equations of motion for the time-dependent correlation functions defined by  $C_{i,j}(t) = \langle v_i(t)v_j(0) \rangle$ , where the average is over the dynamics. The translation invariance of the system means that  $C_{ij}(t) = C(i-j,t)$ . We get the following equation for C(x,t):

$$\frac{dC(x,t)}{dt} = \left[\frac{a}{2}\Delta_1 - b\right]C(x,t),\tag{18}$$

where  $\Delta_1 C(x,t) = C(x+1,t) - 2C(x,t) + C(x-1,t)$ . Taking the limit  $N \to \infty$  and defining the Fourier transform

$$\widetilde{C}(q,t) = \sum_{x} e^{iqx} C(x,t),$$

we get the following solution:

$$\widetilde{C}(q,t) = \exp\{-[b + a(1 - \cos q)]t\}\widetilde{C}(q,t = 0),$$
 (19)

where

$$\widetilde{C}(q,t=0) = \sum_{x} e^{iqx} C(x,t=0).$$
 (20)

From Eq. (17) we have  $C(x,t=0) = B \exp(-|x|/\xi)$ , which gives

$$\widetilde{C}(q,t=0) = B \frac{s^2 - 1}{s^2 + 1 - 2s\cos q}.$$
 (21)

Therefore, the two-time correlation function can be obtained as

$$C(x,t) = \frac{1}{2\pi} \int_{-\pi}^{\pi} \widetilde{C}(q,t) e^{-iqx} dq = Be^{-bt} C_1(x,t), \quad (22)$$

where  $C_1(x,t)$  is given by

 $C_1(x = \ell at, t)$ 

$$= \frac{(s^2 - 1)}{2\pi} \int_{-\pi}^{\pi} \frac{\exp\{-[(1 - \cos q) + iq\ell]at\}}{s^2 + 1 - 2s\cos q} dq. \quad (23)$$

It immediately follows from the above integral that  $C_1(-x,t) = C_1(x,t)$ . Therefore, in the following, we consider the case  $x \ge 0$ . For large t, the above integral can be evaluated by the saddle-point method, which suggests the form

$$C_1(x = \ell at, t) \sim e^{-atI(\ell)}.$$
 (24)

The saddle point is given by

$$q^* = -i \ln[\ell + \sqrt{1 + \ell^2}], \tag{25}$$

which lies on the negative imaginary q axis. However, before proceeding with the saddle-point calculation, we note that the integrand has a simple pole on the negative imaginary q axis at  $q_0 = -i \ln s$  (there is also another one at  $+i \ln s$  that does not interfere with the saddle-point calculation). Now, for  $\ell < (s^2 - 1)/(2s)$  the saddle point lies between the origin and  $q_0$ . Therefore, the contour of integration can be taken through the saddle point without crossing the pole. On the other hand, for  $\ell > (s^2 - 1)/(2s)$ , the pole lies between the origin and the saddle point. Therefore, in this case the dominant contribution to the integral comes from the pole. Thus the function  $I(\ell)$  is given by

$$I(\ell) = \begin{cases} I_1(\ell) & \text{for } \ell < \ell^*, \\ I_2(\ell) & \text{for } \ell > \ell^*, \end{cases}$$
 (26)

where  $\ell^* = (s^2 - 1)/(2s)$ , and

$$I_1(\ell) = (1 - \cos q^*) + iq^*\ell \tag{27}$$

$$= (1 - \sqrt{1 + \ell^2}) + \ell \ln[\ell + \sqrt{1 + \ell^2}]$$
 (28)

and

$$I_2(\ell) = (1 - \cos q_0) + iq_0\ell \tag{29}$$

$$= -(b/a) + \ell \ln s, \tag{30}$$

where we have used the simplification  $(s-1)^2/(2s) = (b/a)$ . It is easy to check that  $I(\ell)$  has a second-order discontinuity at  $\ell = \ell^*$ , that is,  $I_1(\ell^*) = I_2(\ell^*)$  and  $I_1'(\ell^*) = I_2'(\ell^*)$ , whereas  $I_1''(\ell^*) \neq I_2''(\ell^*)$ . It is interesting to note that similar discontinuities of the rate function have been found recently in various other contexts [31–34]. It follows from Eqs. (22), (24), and (30) that for  $|x| > \ell^* t$ , we have

$$C(x,t) \sim B e^{-|x|/\xi} = C(x,t=0).$$
 (31)

Therefore, while for  $|x| < \ell^* t$  the correlation function depends on time, for  $|x| > \ell^* t$  it still retains the initial form. Such a dynamical transition has been found recently in a different context [34]. The physical reason is that in both of these systems, disturbances take a finite time to propagate from one point to another.

Finally, following the method used in Ref. [32], we can also write down a more complete asymptotic form of  $C_1(x,t)$  for large t as

$$C_{1}(x = \ell at, t) \approx \frac{e^{-atI_{1}(\ell)}}{\sqrt{2\pi at}} \left[ \frac{(s^{2} - 1)}{(1 + \ell^{2})^{1/4} (s^{2} + 1 - 2s\sqrt{1 + \ell^{2}})} + \frac{\operatorname{sgn}(\ell - \ell^{*})}{\sqrt{2[I_{1}(\ell) - I_{2}(\ell)]}} \right] + e^{-atI_{2}(\ell)} \left[ \theta(\ell - \ell^{*}) - \frac{1}{2} \operatorname{sgn}(\ell - \ell^{*}) \operatorname{erfc} \sqrt{at[I_{1}(\ell) - I_{2}(\ell)]} \right],$$
(32)

where  $I_1(\ell)$  and  $I_2(\ell)$  are given by Eqs. (28) and (30), respectively.

Figure 4 compares the above result with the exact  $C_1(x,t)$  obtained by numerically integrating Eq. (23) and finds perfect agreement between the two.

As a special case, we find for large t the form

$$C(0,t) \approx \frac{B(s+1)e^{-bt}}{(s-1)\sqrt{2\pi at}}.$$
(33)

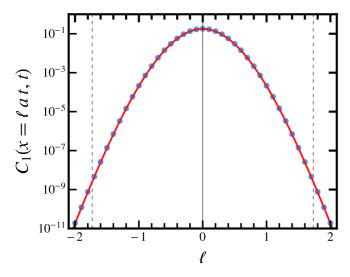


FIG. 4. The points are obtained by numerically integrating Eq. (23), whereas the solid line represents the analytical form given by Eq. (32). The parameters used are  $\tau_c = \tau_w = 1$ ,  $r = r_w = 1/2$ , and t = 10. These correspond to a = b = 3/2 and  $s = 2 + \sqrt{3}$ . The vertical dashed lines plot the location of  $\pm \ell^*$ , where  $\ell^* = \sqrt{3}$ .

Thus there is an exponential decay as a function of time with a  $1/\sqrt{t}$  prefactor.

#### VI. CONCLUSION

In this work, we studied a simple model for driven inelastic gas in one dimension for which we find the equal-time spatial velocity correlation functions as well as two-time correlation functions in the steady state. The equal-time correlations decay exponentially in space. An interesting finding is that there exists a velocity  $l^*a$  such that the decay of correlations does

not propagate beyond a distance  $|x| = l^*at$ , which leads to a second-order dynamical transition in the spatiotemporal correlation function. Such transitions have never been discussed in the context of granular physics, and therefore this study opens up a new direction of research in granular physics. Hopefully, in future experiments, such transitions could be observed in real granular systems.

We also obtain the condition for the existence of a steady state for the model. Experimental studies on granular gases driven by wall collisions have found an exponential decay for the spatial correlation functions of velocity [18,19]. Simple but exact models such as the one introduced here may facilitate a better understanding of the observed features. It will be interesting to study the nature of correlations in other models of granular systems with different interactions and driving mechanisms.

#### ACKNOWLEDGMENTS

This research was supported in part by the International Centre for Theoretical Sciences (ICTS) during a visit of V.V.P. and O.N. for participating in the program "Non-equilibrium statistical physics" (Code:ICTS/Prog-NESP/2015/10).

### APPENDIX A: BBGKY hierarchy

Here we show that the equations for the correlations Eq. (3) can also be derived by starting from the BBGKY hierarchy for the distribution functions. Let  $P_1(v_i,t)$  be the one-point probability distribution function for the site i to have the velocity variable  $v_i$  at time t. Similarly, let  $P_2(v_i,v_{i+x},t)$  be the two-site probability distribution function for the sites i,i+x to have velocities  $v_i,v_{i+x}$  at time t. Similarly defined is the three-site probability distribution function  $P_3(v_{i-m},v_i,v_{i+x})$  ( $\{m,x\}$  are integers less than N). For the dynamics in Eqs. (1) and (2), one can immediately write a set of evolution equation for the distributions as

$$\frac{\partial}{\partial t} P_{1}(v_{i},t) = \tau_{c}^{-1} \left[ \int dv_{i+1} \overline{T}(v_{i},v_{i+1}) P_{2}(v_{i},v_{i+1},t) + \overline{T}(v_{i-1},v_{i}) P_{2}(v_{i-1},v_{i},t) \right]$$

$$+ \tau_{w}^{-1} \left[ \int dv_{i}^{*} P_{1}(v_{i}^{*},t) \langle \delta(v_{i} - [-r_{w}v_{i}^{*} + \eta_{i}]) \rangle_{\eta_{i}} - P_{1}(v_{i},t) \right],$$
(A1a)
$$\frac{\partial}{\partial t} P_{2}(v_{i},v_{i+x},t) = \tau_{c}^{-1} \left\{ \overline{T}(v_{i},v_{i+x}) P_{2}(v_{i},v_{i+x},t) \delta_{x,1} + \int dv_{i-1} \overline{T}(v_{i-1},v_{i}) P_{3}(v_{i-1},v_{i},v_{i+x},t) + \left[ \int dv_{i+1} \overline{T}(v_{i},v_{i+1}) P_{3}(v_{i},v_{i+1},v_{i+x},t) + \int dv_{i+x-1} \overline{T}(v_{i+x-1},v_{i+x}) P_{3}(v_{i},v_{i+x-1},v_{i+x},t) \right] (1 - \delta_{x,1})$$

$$+ \int dv_{i+x+1} \overline{T}(v_{i+x},v_{i+x+1}) P_{3}(v_{i},v_{i+x},v_{i+x+1},t) \right\} + \tau_{w}^{-1} \left[ \int dv_{i}^{*} P_{2}(v_{i}^{*},v_{i+x},t) \langle \delta(v_{i} - [-r_{w}v_{i}^{*} + \eta_{i}]) \rangle_{\eta_{i}} + \int dv_{i+x}^{*} P_{2}(v_{i},v_{i+x}^{*},t) \langle \delta(v_{i+x} - [-r_{w}v_{i+x}^{*} + \eta_{i+x}]) \rangle_{\eta_{i+x}} - 2P_{2}(v_{i},v_{i+x},t) \right],$$
(A1b)

and so on. Here,  $\overline{T}(v_i,v_j)$  is defined as  $\overline{T}(v_i,v_j)S(v_i,v_j)=r^{-1}S(v_i^*,v_j^*)-S(v_i,v_j)$ , and it acts only on the two variables designated by the arguments of the  $\overline{T}$  operator. Also,  $\delta_{i,j}$  is

the Kronecker delta function. The evolution of the distribution functions thus involves a hierarchy of equations. The solution would require a closure of this hierarchy. As for the Maxwell particles [23], one may ask whether there exists such a closure in terms of the variance and two-point correlation functions for the one-dimensional lattice gas also.

We calculate the evolution of the function  $\Sigma(x,t)$  by multiplying  $v_i v_{i+x}$  and integrating over  $v_i$  and  $v_{i+x}$ . This results in the closed set of equations for  $\Sigma$  given in Eq. (3).

# APPENDIX B: EXISTENCE OF STEADY STATES FOR VARIOUS VALUES OF $r_w$ FOR THE INELASTIC GAS ON A 1D LATTICE

## 1. Absence of a steady state when $r_w = -1$

Here, we show that the correlation vector Z(t), which evolves according to Eq. (5), does not have a steady state when  $r_w = -1$ . To show this, we observe the properties of the eigenvalues of the matrix **A** [Eq. (6)]. We note that when  $r_w = -1$ , the parameter b is equal to zero and the tridiagonal matrix **A** has a simpler form [Eq. (B1)]. We denote this matrix by  $\mathbf{A}(r_w = -1)$ ,

$$\mathbf{A}(r_{w} = -1)$$

$$= a^{n+1} \begin{bmatrix} 2\varepsilon & -2\varepsilon & & & & & & & \\ -\varepsilon & (1+\varepsilon) & -1 & & & & & \\ & -1 & 2 & -1 & & & & \\ & & \ddots & \ddots & \ddots & & \\ & & & & -1 & 2 & -1 \\ & & & & & -2 & 2 \end{bmatrix}.$$
(B1)

The determinant of the above (n + 1)th-order matrix denoted as det  $A(r_w = -1)$  can be shown to satisfy the relation when n > 2:

$$\det \mathbf{A}(r_w = -1) = 2\varepsilon a^{n+1} [\det \mathbf{A}'_{n-1} - \det \mathbf{A}'_{n-2}], \quad (B2)$$

where  $\det \mathbf{A}'_k$  is the determinant of  $\mathbf{A}'_k$ , which is a matrix of order  $k \in \mathbb{N}$ , and it has the form given below,

$$\mathbf{A}' = \begin{bmatrix} 2 & -1 & & & & & & \\ -1 & 2 & -1 & & & & & \\ & -1 & 2 & -1 & & & & \\ & & \ddots & \ddots & \ddots & & \\ & 0 & & & -1 & 2 & -1 \\ & & & & -2 & 2 \end{bmatrix}. \quad (B3)$$

One can find det  $\mathbf{A}'_k$  as follows. Let us denote det  $\mathbf{A}'_k \equiv D'_k$ . It can be shown to satisfy the relation

$$D'_{\nu} - 2D'_{\nu-1} + D'_{\nu-2} = 0. (B4)$$

Using the boundary conditions  $D'_1 = 2$ ,  $D'_2 = 2$ , the solution of Eq. (B4) can be easily obtained as  $D'_k = \det \mathbf{A}'_k = 2$ . Substituting this in Eq. (B2), we obtain the result  $\det \mathbf{A}(r_w = -1) = 0$ . This shows that at least one of the eigenvalues is zero, which implies the lack of a steady state for the system.

## 2. The presence of a steady state when $|r_w| < 1$

Consider the matrix A [Eq. (6)] when  $r_w \neq -1$ . We can use Gershgorin's circle theorem [35] to predict the range of

the eigenvalues of the matrix A. The theorem states that any eigenvalue  $\lambda$  of the matrix A should satisfy the condition

$$|\lambda - \mathbf{A}_{ii}| \le \sum_{i \ne i} |\mathbf{A}_{ij}|, \quad i = 0, 1, 2, \dots, n.$$
 (B5)

From the first row of A, we find that

$$|\lambda - [2\varepsilon a + b(1 - r_w)]| \le 2\varepsilon a,$$
 (B6)

which says  $\lambda - b(1 - r_w) \ge 0$ . Similarly for i > 1, using Eq. (B5) we obtain the result  $\lambda - 2b \ge 0$ . Thus all the eigenvalues are strictly greater than zero as b > 0. This proves that when  $|r_w| < 1$ , the system goes to a steady state.

#### 3. The presence of a steady state when $r_w = 1$

When  $r_w=1$ , Gershgorin's circle theorem provides the inequalities  $\lambda \geqslant 0$  from the first row of  $\mathbf{A}(r_w=1)$  and  $\lambda-2b\geqslant 0$  from the other rows of  $\mathbf{A}(r_w=1)$ , to be satisfied by the eigenvalues  $\lambda$  of  $\mathbf{A}(r_w=1)$ . The above observations show that the eigenvalues of  $\mathbf{A}(r_w=1)$  will satisfy the condition  $\lambda\geqslant 0$ . But if the system goes to a steady state, the eigenvalues should be strictly positive. This is true if the determinant det  $\mathbf{A}(r_w=1)\neq 0$ . We show this in the following.

As we are interested in the large system case, we consider a system with n > 2. For the system, one can show as before that det  $\mathbf{A}(r_w = 1)$  satisfies the equation

$$\det \mathbf{A}(r_w = 1) = 2\varepsilon a^{n+1} [(2c-1)\det \mathbf{A}''_{n-1} - \det \mathbf{A}''_{n-2}],$$
(B7)

where  $\mathbf{A}_{k}^{"}$  is a  $k \times k$  matrix given by

$$\mathbf{A}_{k}^{"} = \begin{bmatrix} 2c & -1 & & & & & & \\ -1 & 2c & -1 & & & & & \\ & -1 & 2c & -1 & & & & \\ & & \ddots & \ddots & \ddots & & \\ & 0 & & & -1 & 2c & -1 \\ & & & & -2 & 2c \end{bmatrix}.$$
 (B8)

We define the determinant det  $A''_k \equiv D''_k$ . From Eq. (B8), one can show that  $D''_k$  satisfies the equation

$$D_k'' - 2cD_{k-1}'' + D_{k-2}'' = 0, \quad k = 3,4,...$$
 (B9)

with c=1+b/a. The exact form of  $D_k''$  can be found by solving the difference equation using the initial conditions  $D_1''=2c$ ,  $D_2''=4c^2-2$ . The general solution for Eq. (B9) has the form

$$D_k'' = As^k + Bs^{-k}, (B10)$$

with  $s = c + \sqrt{c^2 - 1}$ . Using the initial conditions, the exact form of  $D_k''$  is found as

$$D_k'' = s^k + s^{-k}. (B11)$$

Substituting det  $\mathbf{A}_{k}^{"} = (s^{k} + s^{-k})$  in Eq. (B7), one gets

$$\det \mathbf{A}(r_w = 1) = 2\varepsilon a^{(n+1)} ((1 + 2b/a)[s^{(n-1)} + s^{-(n-1)}] - [s^{(n-2)} + s^{-(n-2)}]).$$
(B12)

One can rewrite Eq. (B12) as

$$\det \mathbf{A}(r_w = 1)$$

$$= 2\varepsilon a^{(n+1)} \left\{ [s^{(n-1)} - s^{(n-2)} + s^{-(n-1)} - s^{-(n-2)}] + \frac{2b}{a} [s^{(n-1)} + s^{-(n-1)}] \right\}.$$
(B13)

Note that s > 1. The material within the first set of square brackets on the right-hand side of Eq. (B13) can be rewritten

as

$$\left[s^{(n-1)} - s^{(n-2)} + \frac{1}{s^{(n-1)}} - \frac{1}{s^{(n-2)}}\right] = (s^{2n-3} - 1)\frac{s - 1}{s^{n-1}} > 0$$
(B14)

for s > 1 and  $n \ge 2$ . As the term in the second set of square brackets in Eq. (B13) is a positive-definite quantity, the right-hand side of Eq. (B13) will be nonzero. So the determinant of  $\mathbf{A}(r_w = 1)$  is nonzero.

- P. L. Garrido, J. L. Lebowitz, C. Maes, and H. Spohn, Phys. Rev. A 42, 1954 (1990).
- [2] T. P. C. van Noije and M. H. Ernst, Granular Matter 1, 57 (1998).
- [3] F. Rouyer and N. Menon, Phys. Rev. Lett. 85, 3676 (2000).
- [4] E. Ben-Naim and P. L. Krapivsky, Phys. Rev. E 61, R5 (2000).
- [5] A. Santos and M. H. Ernst, Phys. Rev. E 68, 011305 (2003).
- [6] J. S. van Zon and F. C. MacKintosh, Phys. Rev. Lett. 93, 038001 (2004).
- [7] E. Ben-Naim and J. Machta, Phys. Rev. Lett. 94, 138001 (2005).
- [8] V. V. Prasad, S. Sabhapandit, and A. Dhar, Europhys. Lett. 104, 54003 (2013).
- [9] T. P. C. van Noije, M. H. Ernst, R. Brito, and J. A. G. Orza, Phys. Rev. Lett. 79, 411 (1997).
- [10] A. Baldassarri, U. Marini, B. Marconi, and A. Puglisi, Europhys. Lett. 58, 14 (2002).
- [11] M. Shinde, D. Das, and R. Rajesh, Phys. Rev. Lett. **99**, 234505
- [12] J. J. Brey and M. J. Ruiz-Montero, Phys. Rev. E 91, 012202 (2015).
- [13] D. R. M. Williams and F. C. MacKintosh, Phys. Rev. E 54, R9(R) (1996).
- [14] S. J. Moon, M. D. Shattuck, and J. B. Swift, Phys. Rev. E 64, 031303 (2001).
- [15] M. R. Swift, M. Boamfa, S. J. Cornell, and A. Maritan, Phys. Rev. Lett. 80, 4410 (1998)
- [16] T. P. C. van Noije, M. H. Ernst, E. Trizac, and I. Pagonabarraga, Phys. Rev. E 59, 4326 (1999).
- [17] D. L. Blair and A. Kudrolli, Phys. Rev. E **64**, 050301(R) (2001).
- [18] A. Prevost, D. A. Egolf, and J. S. Urbach, Phys. Rev. Lett. 89, 084301 (2002).

- [19] G. Gradenigo, A. Sarracino, D. Villamaina, and A. Puglisi, Europhys. Lett. 96, 14004 (2011); A. Puglisi, A. Gnoli, G. Gradenigo, A. Sarracino, and D. Villamaina, J. Chem. Phys. 136, 014704 (2012).
- [20] A. Lasanta, A. Manacorda, A. Prados, and A. Puglisi, New J. Phys. 17, 083039 (2015).
- [21] C. A. Plata, A. Manacorda, A. Lasanta, A. Puglisi, and A. Prados, J. Stat. Mech.: Theor. Exp. (2016) 093203.
- [22] A. Manacorda, C. A. Plata, A. Lasanta, A. Puglisi, and A. Prados, J. Stat. Phys. 164, 810 (2016).
- [23] V. V. Prasad, S. Sabhapandit, and A. Dhar, Phys. Rev. E 90, 062130 (2014).
- [24] D. Levanony and D. Levine, Phys. Rev. E 73, 055102R (2006).
- [25] A. Prados, A. Lasanta, and P. I. Hurtado, Phys. Rev. Lett. 107, 140601 (2011).
- [26] A. Prados, A. Lasanta, and P. I. Hurtado, Phys. Rev. E 86, 031134 (2012).
- [27] P. I. Hurtado, A. Lasanta, and A. Prados, Phys. Rev. E 88, 022110 (2013).
- [28] P. Maynar, M. de Soria, and E. Trizac, Eur. Phys. J. Spec. Top. 179, 123 (2009).
- [29] V. Privman, Nonequilibrium Statistical Mechanics in One Dimension (Cambridge University Press, Cambridge, 1997).
- [30] A. Baldassarri, U. Marini Bettolo Marconi, and A. Puglisi, Phys. Rev. E 65, 051301 (2002).
- [31] S. Sabhapandit, Europhys. Lett. 96, 20005 (2011).
- [32] S. Sabhapandit, Phys. Rev. E 85, 021108 (2012).
- [33] A. Pal and S. Sabhapandit, Phys. Rev. E 87, 022138 (2013).
- [34] S. N. Majumdar, S. Sabhapandit, and G. Schehr, Phys. Rev. E 91, 052131 (2015); 92, 052126 (2015).
- [35] H. E. Bell, Am. Math. Mon. 72, 292 (1965).