Implications of kHz quasi-periodic brightness oscillations in X-ray binaries for neutron star structure

Arun V. Thampan, 1* Dipankar Bhattacharya 2* and Bhaskar Datta 1,2*

¹Indian Institute of Astrophysics, Bangalore 560 034, India

Accepted 1998 December 1. Received 1998 October 12; in original form 1998 February 23

ABSTRACT

Kilohertz quasi-periodic oscillations (QPOs) in low-mass X-ray binaries (LMXBs) may represent the orbital frequencies of the innermost Keplerian orbits around accreting neutron stars. Attempts have recently been made to derive constraints on the mass and the equation of state of the neutron star, by identifying the highest observed QPO frequency with the Keplerian frequency at the marginally stable orbit given by the general theory of relativity. These estimates have either neglected the effect of neutron star rotation or used an approximate treatment of rotation in general relativity. We rederive these constraints using a fully general relativistic formalism including the effect of rapid rotation. We also present constraints corresponding to the case where the innermost stable orbit touches the stellar surface.

Key words: equation of state – relativity – stars: neutron – pulsars: general – stars: rotation – X-rays: stars.

1 INTRODUCTION

The recent discovery of kHz quasi-periodic brightness oscillations (kHz QPOs) in certain X-ray binaries (see van der Klis 1997 for a recent review) have led to suggestions that these are determined by the Keplerian orbital frequency near the marginally stable orbit predicted by general relativity. Such suggestions have led to attempts to derive constraints on neutron star structure (and possibly also the equation of state) using the kHz QPO data (Kaaret, Ford & Chen 1997; Zhang, Strohmayer & Swank 1997a; Kluźniak 1997). It has been assumed in these calculations that the kHz QPOs are generated in the innermost stable orbit and that the neutron star lies within this orbit. These attempts have either neglected the effect of neutron star rotation, or relied on the use of an approximate treatment of rotation in general relativity. As rotation can be important for neutron stars in accretion-driven old X-ray binaries (Bhattacharya & van den Heuvel 1991), a fully general relativistic treatment of the rotation, in deriving constraints on the neutron star structure using kHz QPO data, is imperative.

In this paper, we explore the consequences of the association of kHz QPOs with Keplerian frequencies at the inner edge of the accretion disc, using a fully general relativistic formalism appropriate for a rotational space—time. Unlike the previous calculations, we do not make the restrictive assumption that the radius of the neutron star is less than that of the marginally stable orbit. In general, the inner edge of the accretion disc need not always be coincident with the marginally stable orbit ($r_{\rm ms}$), but can be located

anywhere outside this radius. If the radius of the neutron star is greater than $r_{\rm ms}$, the innermost possible orbit will be located at the surface of the star. As the structure and $r_{\rm ms}$ for a rotating neutron star depend on two independent parameters, namely the central density $(\rho_{\rm c})$ and the spin frequency $(\nu_{\rm S})$, a range of values of $(\rho_{\rm c}, \nu_{\rm S})$ will exist that will allow solutions for a Keplerian frequency corresponding to a specific kHz frequency. We discuss here two branches of these solutions:

- (i) the case where the inner edge of the accretion disc is identified with $r_{\rm ms}$ (Solution I) and
- (ii) the case where the disc extends to the surface of the star (Solution II).

The discussions so far in the literature have been confined to cases akin to Solution I. This is for two reasons.

- (1) A constant difference between the kHz frequency peaks and its near equality to the frequency of the QPO peak observed in X-ray bursts are taken to imply that the difference frequency represents that of the rotation of the neutron star. The highest QPO peak is taken to represent Keplerian frequency at the innermost marginally stable orbit. As the frequency of this peak is higher than the neutron star rotation frequency, $r_{\rm ms}$ is taken to be greater than the radius of the neutron star (Kluźniak 1998).
- (2) The highest frequency peak is observed to be a near-constant for different sources and if this peak were to originate at the surface of the neutron star, it might be difficult to explain the constancy, despite the different magnetic fields and accretion rates that these sources may possess (Zhang et al. 1997a).

The argument (1) above assumes that the accretion disc touches

² Raman Research Institute, Bangalore 560 080, India

^{*} E-mail: arun@iiap.ernet.in (AVT); dipankar@rri.ernet.in (DB); datta@iiap.ernet.in (BD)

the neutron star surface only if it spins at the centrifugal mass-shed limit (in which case, spin frequency ≈ equatorial Keplerian frequency at the stellar surface). However, because factors such as instabilities driven by gravitational radiation reaction (Wagoner 1984; Andersson, Kokkotas & Schutz 1998) may limit the spin frequency of the neutron star, there is no compelling reason to believe that this assumption is generally valid. The arguments in favour of Solution I remain source-specific, and a main reason for the popularity of this solution is that features relating to the accretion flow and X-ray emission from the boundary layer have been computed only for this case (Kluźniak and Wilson 1991; Hanawa 1991). Until similar detailed computations are performed for other situations (e.g. Solution II), it is not obvious that Solution I should always be the preferred scenario for kHz QPOs.

2 CALCULATIONS AND RESULTS

We look for possible configurations of rotating neutron stars in general relativity, the innermost 'allowed' orbits of which possess a QPO frequency of 1220 Hz observed in the source 4U 1636-53 (Zhang et al. 1997b). This is the maximum value of the highest QPO frequency observed so far. Our calculations are performed for a representative choice of neutron star equation-of-state (EOS) models, with a view to obtaining a broad general conclusion.

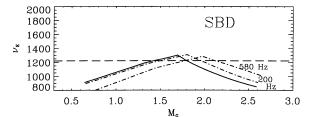
There can be two possibilities for the innermost marginally stable circular orbits: (i) $r_{\rm ms} > R$, or (ii) $r_{\rm ms} < R$ where R is the radius of the neutron star. For case (ii), the innermost 'allowed' orbit will be located at the surface of the neutron star, i.e. $r_{\rm iao} = R$, and for case (i) $r_{\rm iao} = r_{\rm ms}$. As already mentioned, we designate (i) as Solution I and (ii) as Solution II. It may be noted here that the configuration for which the radius of the innermost stable orbit is just equal to the equatorial radius of the neutron star defines the boundary between Solution I and Solution II.

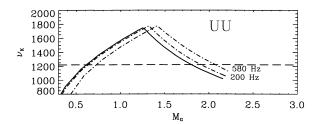
The equilibrium sequences of rapidly rotating neutron stars in general relativity, and the corresponding values of $r_{\rm ms}$ used to derive the results in this paper, have been calculated using the formalism reported in Datta, Thampan & Bombaci (1998). We have chosen the following EOS models for neutron star interiors:

- (i) Bethe & Johnson (1974) model V;
- (ii) Walecka (1974);
- (iii) Wiringa, Fiks & Fabrocini (1988) model UV14 + UVII;
- (iv) Sahu, Basu & Datta (1993);
- (v) Baldo, Bombaci & Burgio (1997) model BBB2;
- (vi) Bombaci (1995) model BPAL12.

In order to conform to the notation used by Arnett & Bowers (1977), we refer to EOS models (i) as (C) and (ii) as (N). The EOS models (iii)—(vi) are referred to in the text as (UU), (SBD), (BBB2) and (BPAL12) respectively. Of these, (N) and (SBD) are stiff EOS, (UU), (C) and (BBB2) are intermediate in stiffness and (BPAL12) is a soft EOS. For each of these, we have calculated the Keplerian frequency (ν_K) of a test particle in the innermost 'allowed' orbit ($r_{\rm iao}$) for a range of central densities and rotation rates of the neutron star.

In Fig. 1 we have illustrated the dependence of the Keplerian frequency (ν_K) on the gravitational mass (M_G) of the accreting rotating neutron star for three chosen values of its spin frequency (ν_S) : 0, 200 and 580 Hz. In this figure, we have considered only three EOS models: (SBD), (UU) and (BPAL12), which are respectively, stiff, moderate and soft, in order to illustrate the dependence of ν_K on the EOS. The innermost 'allowed' stable orbit will be located at the neutron star surface for lower values of the mass (the





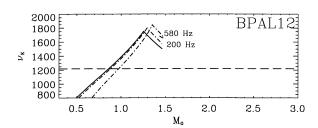


Figure 1. The Keplerian frequency $\nu_{\rm K}$ corresponding to the innermost 'allowed' orbit as a function of the gravitational mass $M_{\rm G}$ of the neutron star. The three curves (one solid and two dot–dashed) are, respectively, for three values of neutron star spin frequency $\nu_{\rm S}$, namely 0, 200 and 580 Hz (the last rotation rate inferred from 4U 1636 – 53 by Zhang et al. 1997b). The horizontal dashed line corresponds to $\nu_{\rm K}=1220$ Hz, the highest frequency QPO observed to date from the X-ray source 4U 1636 – 53. For all portions of the curves above the horizontal dashed line, 1220 Hz is obtained at some position exterior to the innermost 'allowed' orbit. The values of $M_{\rm G}$ at intersection points of the curves provide the range of masses that admit frequencies of 1220 Hz.

rising branch of the curve in Fig. 1 - Solution II) and at the marginally stable orbit for higher values of the mass (the falling branch in Fig. 1 – Solution I). For a specific value of ν_K (taken here to be equal to 1220 Hz, corresponding to the highest QPO frequency observed to date in the X-ray source 4U 1636 - 53), Fig. 1 then provides the mass of the neutron star (for a given ν_S and a given EOS): the intersection of the curves with the horizontal dashed line defines the neutron star configuration that possesses a Keplerian frequency of 1220 Hz at the innermost 'allowed' stable orbit. It can be seen that the peak heights of the curves above the horizontal dashed line decrease for increasing stiffness of the EOS. It is interesting to see that for model (SBD) (a very stiff EOS), the peak value of ν_K (1259 Hz in this case) for $\nu_S = 580$ Hz is very close to 1220 Hz. Stiff EOS models for which this peak lies below $\nu_{\rm K} = 1220$ Hz line may then be disfavoured. From Fig. 1, further (QPO model dependent) constraints on the EOS and neutron star mass can be inferred as discussed below.

(1) If the highest frequency QPOs are produced only at the innermost marginally stable orbit (i.e if Solution II is to be disfavoured as suggested in Kluźniak 1998; Zhang et al 1997a; Kaaret et al. 1997), then the constraints obtained on the mass can be read off from the higher mass intersection points of the curves in Fig. 1. For soft EOS models, such an intersection may not obtain.

This would then put a constraint against soft EOS models, a point noted in Kluźniak (1997). For intermediate and stiff EOS, the inferred mass values in this assumption for neutron star spin frequencies between 0 and 580 Hz lie in the range $1.8-2.2~M_{\odot}$. A lower mass limit of $1.8~M_{\odot}$ using the approximate effects of rotation (Hartle–Thorne formalism) was also suggested by Kluźniak (1998). If the highest observed frequencies in some QPO sources have lower values than 1220 Hz, the limits of this mass range will increase. For example, for a frequency of 1000 Hz, the EOS model (UU) (as well as BPAL12) will be disfavoured while the limit obtained from EOS SBD falls in the range $2.2-2.5~M_{\odot}$.

- (2) If the highest kHz QPO peaks are produced only at the innermost 'allowed' orbit, then another set of constraints lower limits on the neutron star mass can be inferred from Fig. 1. For EOS models (BPAL12) and (UU), these limits are in the range 0.9–1.0 M_{\odot} and 0.6–0.7 M_{\odot} respectively. For EOS model SBD, however, this range is 1.4–1.8 M_{\odot} , which is substantially higher than for the other EOS models. For lower values (than 1220 Hz) of the highest QPOs, the limits obtained from Solution II would allow even lower neutron star masses!
- (3) For the non-restrictive assumption that the highest observed QPOs are produced at the inner edge of the accretion disc, which might be located *outside* the innermost 'allowed' orbit, the only necessary condition imposed will be that $\nu_{\rm K} \geq 1220$ Hz at the innermost 'allowed' orbit. This implies a wider range (from the lower limit of the low-mass intersection to the higher limit of the higher mass intersection) of inferred masses. In this case, we cannot rule out the validity of the soft EOS models, as the higher mass limit will be the maximum mass allowed by the EOS for the chosen value of $\nu_{\rm S}$. It can also be seen that the constraints placed on the mass of the neutron star in this case are not as firm as in cases (1) and (2). For EOS models (BPAL12), (UU) and (SBD), the mass limits are in the ranges $0.9-1.5~{\rm M}_{\odot}$, $0.6-2.1~{\rm M}_{\odot}$ and $1.4-2.2~{\rm M}_{\odot}$ respectively. For lower values of the highest QPO frequency, this range will widen,

making the constraints even less firm, unlike case (1). However, if in any system a QPO frequency is discovered that lies above the maximum allowed $\nu_{\rm K}$ (the peaks in Fig. 1) for the EOS, then the corresponding EOS can certainly be ruled out.

Clearly, the constraints placed on neutron star masses (as well as those on the EOS) are dependent on the model assumed for the generation of kHz OPOs.

In Tables 1 and 2 we have listed the values of the neutron star central density (ρ_c) , the spin frequency (ν_s) , the baryonic mass (M_0) , the gravitational mass (M_G) , the radius (R), and the radius of the innermost allowed orbit $(r_{\rm iao})$. For the sake of a comparison with the calculations that are based on the 'slow' rotation approximation, we have also listed in Table 1 $r_{\rm ms,HT}$ and $\nu_{\rm K,HT}$ for several values of the dimensionless specific angular momentum j ($\equiv J/M_G^2$, J being the angular momentum of the 'slowly' rotation neutron star). The 'slow' rotation approximation is based on the Hartle & Thorne (HT) formalism (Hartle & Thorne 1968), which treats rotation as a perturbation to the spherically symmetric space—time. This formalism gives the following analytical expressions for the radius of the innermost marginally stable orbit and the corresponding Keplerian frequency (Kluźniak & Wagoner 1985; Kluźniak, Michelson & Wagoner 1990):

$$r_{\text{ms,HT}} = 6M_{\text{G}}[1 - (2/3)^{3/2}j],$$
 (1)

$$\nu_{\rm K,HT} = \frac{1}{2\pi} \left[1 - \left(\frac{r}{M_{\rm G}} \right)^{-3/2} j \right] \left(\frac{M_{\rm G}}{r^3} \right)^{1/2}. \tag{2}$$

Here c = 1 = G. The HT formalism is valid only for those values of the stellar angular velocity that are small in comparison to the centrifugal break-up angular velocity.

The quantities listed in the tables have been calculated by choosing a combination of ρ_c and ν_S so as to obtain a value of ν_K equal to 1220 Hz. Unlike the case of Fig. 1, for the results that are

Table 1. The range of masses corresponding to Solution I (intersection of the falling branch of curves in Fig. 1) for various rotation rates of the star for $\nu_{\rm K}=1220\,{\rm Hz}$. Only those EOS models that allow Solution I are displayed here. Listed in this table from left to right are the EOS model, central density $\rho_{\rm c}$, neutron star spin frequency $\nu_{\rm S}$, baryonic mass M_0 , gravitational mass $M_{\rm G}$, equatorial radius R, and specific angular momentum j, respectively, of the neutron star, the radius of the innermost marginally stable orbit $r_{\rm ms,HT}$ as calculated using HT formalism and the radius of the innermost 'allowed' orbit $r_{\rm iao}$. In this case, $r_{\rm iao}$ is equal to the radius of the marginally stable orbit dictated by general relativity. Only very slowly rotating configurations ($\nu_{\rm S}<100\,{\rm Hz}$) admit $\nu_{\rm K}=1220\,{\rm Hz}$ for EOS model (BBB2) and hence there is only one entry against it. The numbers following the letter 'E' in the second column represent powers of 10.

EOS	$ ho_{ m c}$	$\nu_{ m S}$	M_0	$M_{ m G}$	R	$r_{\rm iao}$	j	$r_{ m ms,HT}$	$\nu_{ m K,HT}$
	$(g cm^{-3})$	(Hz)	(M_{\odot})	$({\rm M}_{\odot})$	(km)	$(= r_{\rm ms})$ (km)		(km)	(Hz)
(N)	9.36E+14	0.0	2.252	1.802	12.315	15.964	0.000	15.963	1220.2
	1.15E+15	440.7		2.079	12.336	16.612	0.205	16.080	1482.5
	1.25E+15	580.0	2.833	2.169	12.344	16.813	0.287	15.968	1586.6
	1.60E+15	825.0	3.118	2.336	12.146	17.167	0.370	15.848	1756.3
(UU)	1.37E+15	0.0	2.093	1.802	10.934	15.965	0.000	15.963	1220.2
	1.50E+15	216.1	2.255	1.917	10.852	16.235	0.084	16.140	1313.0
	1.85E+15	580.0	2.543	2.115	10.634	16.682	0.215	16.285	1477.5
	2.23E+15	746.6	2.679	2.206	10.357	16.874	0.266	16.362	1543.5
(SBD)	4.81E+14	0.0	1.999	1.799	15.063	15.945	0.000	15.936	1222.3
	5.10E+14	132.1	2.152	1.916	15.172	16.241	0.090	16.069	1326.6
	5.20E+14	196.6	2.204	1.959	15.252	16.349	0.134	15.950	1395.4
	5.35E+14	580.0	2.418	2.142	16.185	16.867	0.461	13.217	2289.5
(BBB2)	1.91E+15	0.0	2.093	1.802	10.378	15.965	0.000	15.963	1220.2

Table 2. The range of masses corresponding to Solution II (intersection of the rising branch of curves in Fig. 1) for various rotation rates of the star for $\nu_{\rm K}=1220$ Hz. The listed quantities are the same as in the first eight columns of Table 1. In this case the radius of the star is larger than $r_{\rm ms}$, and r_{iao} is located at the stellar surface.

EOS	$ ho_{ m c}$	$\nu_{ m S}$	M_0	$M_{ m G}$	R	r_{iao} $(=R)$	j
	$(g cm^{-3})$	(Hz)	(M_{\odot})	(M_{\odot})	(km)	(km)	
(C)	6.81E+14	0.0	0.686	0.661	11.427	11.427	0.000
	6.90E+14	198.9	0.706	0.679	11.520	11.520	0.147
	7.00E+14	301.8	0.729	0.700	11.646	11.646	0.227
	7.50E+14	580.0	0.847	0.809	12.268	12.268	0.468
	1.06E+15	1129.6	1.503	1.384	14.695	14.695	0.983
	1.16E+15	1209.3	1.657	1.512	15.090	15.090	1.000
(N)	5.37E+14	0.0	0.834	0.753	11.937	11.937	0.000
	5.40E+14	122.4	0.849	0.765	11.986	11.986	0.094
	5.50E+14	319.4	0.910	0.816	12.260	12.260	0.253
	5.78E+14	580.0	1.092	0.968	13.041	13.041	0.503
	6.50E+14	886.9	1.582	1.364	14.699	14.699	0.893
(UU)	6.30E+14	0.0	0.634	0.609	11.122	11.122	0.000
	6.34E+14	142.0	0.645	0.619	11.174	11.174	0.107
	6.50E+14	366.4	0.697	0.667	11.474	11.474	0.287
	6.80E+14	580.0	0.800	0.762	12.036	12.036	0.486
	8.80E+14	1106.0	1.527	1.399	14.788	14.788	1.071
	9.70E+14	1210.7	1.802	1.627	15.485	15.485	1.117
(SBD)	4.11E+14	0.0	1.552	1.428	14.775	14.775	0.000
	4.20E+14	190.0	1.632	1.496	14.958	14.958	0.148
	4.25E+14	256.7	1.679	1.537	15.094	15.094	0.203
	4.40E+14	401.1	1.826	1.661	15.511	15.511	0.331
	4.55E+14	502.6	1.971	1.784	15.908	15.908	0.431
	4.70E+14	580.0	2.109	1.900	16.270	16.270	0.509
(BBB2)	6.04E+14	0.0	0.674	0.645	11.339	11.339	0.000
	6.64E+14	580.0	0.857	0.812	12.299	12.299	0.495
	7.60E+14	861.5	1.146	1.071	13.555	13.555	0.821
	8.20E+14	963.5	1.308	1.212	14.131	14.131	0.941
	9.00E+14	1063.3	1.499	1.376	14.720	14.720	1.036
	1.00E+15	1155.8	1.699	1.544	15.248	15.248	1.084
(BPAL12)	7.57E+14	0.0	0.911	0.860	12.476	12.476	0.000
	8.00E+14	353.6	0.975	0.917	12.739	12.739	0.256
	8.73E+14	580.0	1.082	1.013	13.202	13.202	0.442
	1.28E+15	1047.3	1.503	1.378	14.647	14.647	0.820
	1.36E+15	1094.1	1.555	1.421	14.782	14.782	0.836
	1.44E+15	1134.7	1.599	1.458	14.891	14.891	0.845

presented in the tables, no specific value of ν_S was chosen but instead we chose a fixed value for $\nu_{\rm K}=1220$ Hz, while exploring various values of ν_S . Table 1 represents Solution I, corresponding to the case $r_{\text{iao}} = r_{\text{ms}}$, and Table 2 represents Solution II, for which $r_{\rm iao} = R$. Only those EOS models that allow Solution I are displayed in Table 1. For EOS (BBB2), Solution I is allowed only for very slowly rotating configurations with v_S < 100 Hz and hence there is only one entry against this EOS model in Table 1. For the sake of illustration, we include in Tables 1 and 2 results for a neutron star rotation frequency of 580 Hz, as inferred for the source 4U 1636 - 53 (Zhang et al. 1997b), for all those configurations for which such solutions exist. Table 1 shows that though $r_{ms,HT}$ varies at most by 10 per cent from r_{iao} , the differences are substantially larger for the corresponding values of $\nu_{K,HT}$, particularly for large rotation rates.

It is interesting to ask what the maximum value of ν_K would be for a given EOS model, because this value represents the boundary between Solutions I and II. In Table 3 we list the maximum values of $\nu_{\rm K}$ along with the corresponding $M_{\rm G}$ and R for different chosen values of $\nu_{\rm S}$, namely 0, 200 and 580 Hz. It is clear from this table that the softer the equation of state, the higher the value of the maximum of $\nu_{\rm K}$. It may be relevant to note that the EOS model SBD has a maximum $\nu_{\rm K}$ value of 1259 Hz for $\nu_{\rm S} = 580$ Hz and a corresponding mass of 2.02 M_☉.

CONCLUSIONS

The results of the present study can be summarized as follows. We find that the identification of the maximum observed (so far) QPO frequency (1220 Hz) with $\nu_{\rm K}$ implies the following constraints on the mass of the neutron star and the EOS.

(i) If Solution I is the preferred scenario for kHz QPOs, then with the additional assumption that the highest observed QPO frequencies are produced only at $r = r_{\text{ms}}$, soft EOS models for neutron star interiors would be disfavoured.

EOS $\nu_{\rm S} = 0$ $\nu_{\rm S} = 200$ $\nu_{\rm S} = 580$ (Hz) (Hz) (Hz) $M_{\rm G}$ R $M_{\rm G}$ R $M_{\rm G}$ R $\nu_{\rm K}$ $\nu_{\rm K}$ $\nu_{\rm K}$ (km) (km) (Hz) (M_{\odot}) (Hz) (M_{\odot}) (Hz) (M_{\odot}) (km) (C) 1.224 1783 10.898 1819 1.284 10.884 1817 1.372 11.122 (N) 1560 1.330 12.250 1606 1.468 12.364 1584 1.619 12.857 (UU) 1743 1.244 11.122 1774 1.320 11.170 1769 1.439 11.497 (SBD) 1303 1.692 15.008 1306 15.208 1259 2.021 16.235 1.800 (BBB2) 1732 1.258 11.218 1760 1.317 11.226 1770 1.436 11.494 (BPAL12) 1752 1.254 11.106 1800 1.293 10.989 1840 1.373 10.974

Table 3. Maximum ν_K attainable for each EOS for three values of spin frequency ν_S of the neutron star. Also listed are the corresponding values of gravitational mass M_G and radius R.

(ii) If the highest observed QPO frequencies are produced at $r=r_{\rm iao}$, another set of constraints, possessing lower values of mass, can be deduced. Together with the constraints obtained from case (i) these results limit the neutron star mass values to be in either of the two ranges $0.6-1.8~{\rm M}_{\odot}$ or $1.8-2.2~{\rm M}_{\odot}$.

(iii) If the highest observed QPO frequencies are generated at the inner edge of the accretion disc, which may be located outside the innermost 'allowed' orbit, the constraints implied on the neutron star mass will not be firm ones and this value may lie within the range $0.6-2.2~{\rm M}_{\odot}$. Furthermore, *all EOS models allow* $\nu_K \ge 1220~{\rm Hz}~values$.

The above results may be considered to be of sufficient generality as we have considered EOS models ranging from very stiff to very soft. We emphasize that the above conclusions, which constitute a set of constraints, are a consequence of the inclusion of general relativistic rotational effects and the non-restrictive assumption $\nu_{\rm K} \ge 1220$ Hz. It is relevant to mention here that the constraints on the EOS and the neutron star mass, not including the rotational effects in general relativity and assuming $R < r_{\rm ms}$, would be somewhat more firm but less general, discounting their utility. Fig. 1 and Table 3 show that the maximum allowed $\nu_{\rm K}$ for all EOS models that we have considered exceeds 1220 Hz. We believe, therefore, that determination of the maximum QPO frequency and spin rate of neutron stars among a substantially large sample of low-mass X-ray binaries at various evolutionary stages, in future observations, will provide more meaningful and general constraints on neutron star masses and their EOS.

ACKNOWLEDGMENTS

The authors thank an anonymous referee for helpful comments, which improved the text presentation.

NOTE ADDED IN PRESS

After the submission of this paper, a work on a similar theme appeared in the preprint archives (Miller, Lamb & Cook 1998). The results reinforce our conclusions.

REFERENCES

Andersson N., Kokkotas K. D., Shutz B. F., 1998, ApJ, in press

Arnett W. D., Bowers R. L., 1977, ApJS, 33, 415

Baldo M., Bombaci I., Burgio G. F., 1997, A&A, 328, 274

Bethe H. A., Johnson M. B., 1974, Nucl. Phys. A, 230, 1

Bhattacharya D., van den Heuvel E. P. J., 1991, Phys. Rep., 203, 1

Bombaci I., 1995, in Bombaci I., Bonaccorso A., Fabrocini A., Kievsky A., Rosati S., Viviani M., eds, Proc. VI Convegno Problemi Nucleare Teorica, Perspectives on Theoretical Nuclear Physics. ETS, Pisa, p. 223

Datta B., Thampan A. V., Bombaci I., 1998, A&A, 334, 943

Hanawa T., 1991, ApJ, 373, 222

Hartle J. B., Thorne K. S., 1968, ApJ, 153, 807

Kaaret P., Ford E. C., Chen K., 1997, ApJ, 480, L27

Kluźniak W., 1998, ApJ, 509, L37

Kluźniak W., Wagoner R. V., 1985, ApJ, 297, 548

Kluźniak W., Wilson J. R., 1991, ApJ, 372, L87

Kluźniak W., Michelson P., Wagoner R. V., 1990, ApJ, 358, 538

Miller M. C., Lamb F. K., Cook G. B., 1998, preprint (astro-ph/9805007)

Sahu P. K., Basu R., Datta B., 1993, ApJ, 416, 267

Sunyaev R. A., Shakura N. I., 1986, Sov. Astron. Lett., 12, 117

Wagoner R. V., 1984, ApJ, 278, 345

Walecka J. D., 1974, Ann. Phys., 83, 491

Wiringa R. B., Fiks V., Fabrocini A., 1988, Phys. Rev. C, 38, 1010

van der Klis M., 1997, in Buccheri R., van Paradijs J., Alpar M. A., eds, Proc. NATO ASI, The Many Faces of Neutron Stars, Kluwer, Dordrecht, p. 337

Zhang W., Strohmayer T. E., Swank J. H., 1997a, ApJ, 482, L167

Zhang W., Lapidus I., Swank J. H., White N. E., Titarchuk L., 1997b, IAU Circ. 6541

This paper has been typeset from a $T_E X/L^A T_E X$ file prepared by the author.